




36-INCH CONTEMPORARY PROFESSIONAL ELECTRIC RANGE, RADIANT

STAINLESS STEEL, FREESTANDING, LED PANEL DISPLAY

FEATURES & BENEFITS

COOKTOP PERFORMANCE







2-YEAR PARTS & LABOR WARRANTY

Five Heating Elements - Five element cooktop gives you the ultimate cooking flexibility with a powerful radiant cooktop. From a 1,200W single burner to a high-powered 3,000W dual heating element, this range gives you the power to master any meal.

Large Oven Capacity - 6.0 cu. ft. oven capacity can

Cooktop	Black Polished Plate Glass Ceramic
Total Number Of Heating Elements	5
	Outer Ring = 1,500W
1 - Front Left Element (Dual)	Inner Ring = 1,500W
	Total = 3,000W
	Outer Ring = 1,500W
2 - Front Right Element (Dual)	Inner Ring = 1,500W
	Total = 3,000W
3 - Rear Left Element (Single)	1,200W
4 - Rear Middle Element (Single)	1,200W
5 - Rear Right Element (Single)	1,200W

- accommodate multiple dishes for enhanced cooking.
- **Black Glass Top -** Black glass top catches the mess and makes cleanup easy.
- **LED Display Screen -** LED display screen, oven function button operation.
- **Convection Fan -** Convection fan provides controlled heat distribution for fast and efficient cooking.

OVEN PERFORMANCE

Oven Capacity	6.0 cu. ft.	
Oven Color	Black	
Oven Features	Bake, Broil, Conv Bake/Roast, Pizza, Keep Warm	
Oven Control Buttons	Start/Ok, Timer On/Off	
Lower Heater Power	3,000W	
Top Heater Power	3,500W	
Convection	Convection Fan	
Oven Light	1*40W, Rear	
Oven Racks	2	
Rack Positions	6	
Oven Rack Material	Chrome Plated	
Baking Sheet Size	Fits up to 28" x 14" Sheet	
Oven Height	18 in.	
Oven Width	29.7 in.	
Oven Depth	19.4 in.	

TECHNICAL DETAILS

Fuel Type	Electric
Installation Type	Freestanding
Color	Stainless Steel
Voltage	240V 50A
Frequency(Hz)	60Hz
Control Type	Oven Function Button + LED Panel Display
Hot Surface Indicator Light	Front Right Corner Of Cooktop w/Temp At 150°F
Plug Type	4-Prong 14-50R (Not Included)





36-INCH CONTEMPORARY PROFESSIONAL ELECTRIC RANGE, RADIANT

STAINLESS STEEL, FREESTANDING, LED PANEL DISPLAY

PRODUCT DIMENSIONS & WEIGHT

Product Width	35 7/8 in.
Product Height (from bottom to top of back splash)	36 1/12 - 40 1/12 in.
Product Height (from bottom to top of side panel)	36 - 39 in.
Product Depth (from back panel to bullnose)	26 7/8 in.
Product Depth (from back panel to control board)	26 1/4 in.
Product Depth (from back panel to side panel front)	24 in.
Adjustable Leg Sizes	3 in. Max.
Cutout Height	36 in.
Cutout Width	36 in.
Cutout Depth	24 in.
Net weight	199 lbs.
Gross weight	254 lbs.



ACCESSORIES INCLUDED

2 Oven Racks, 1 Broiler Pan, 1 Bake Pan









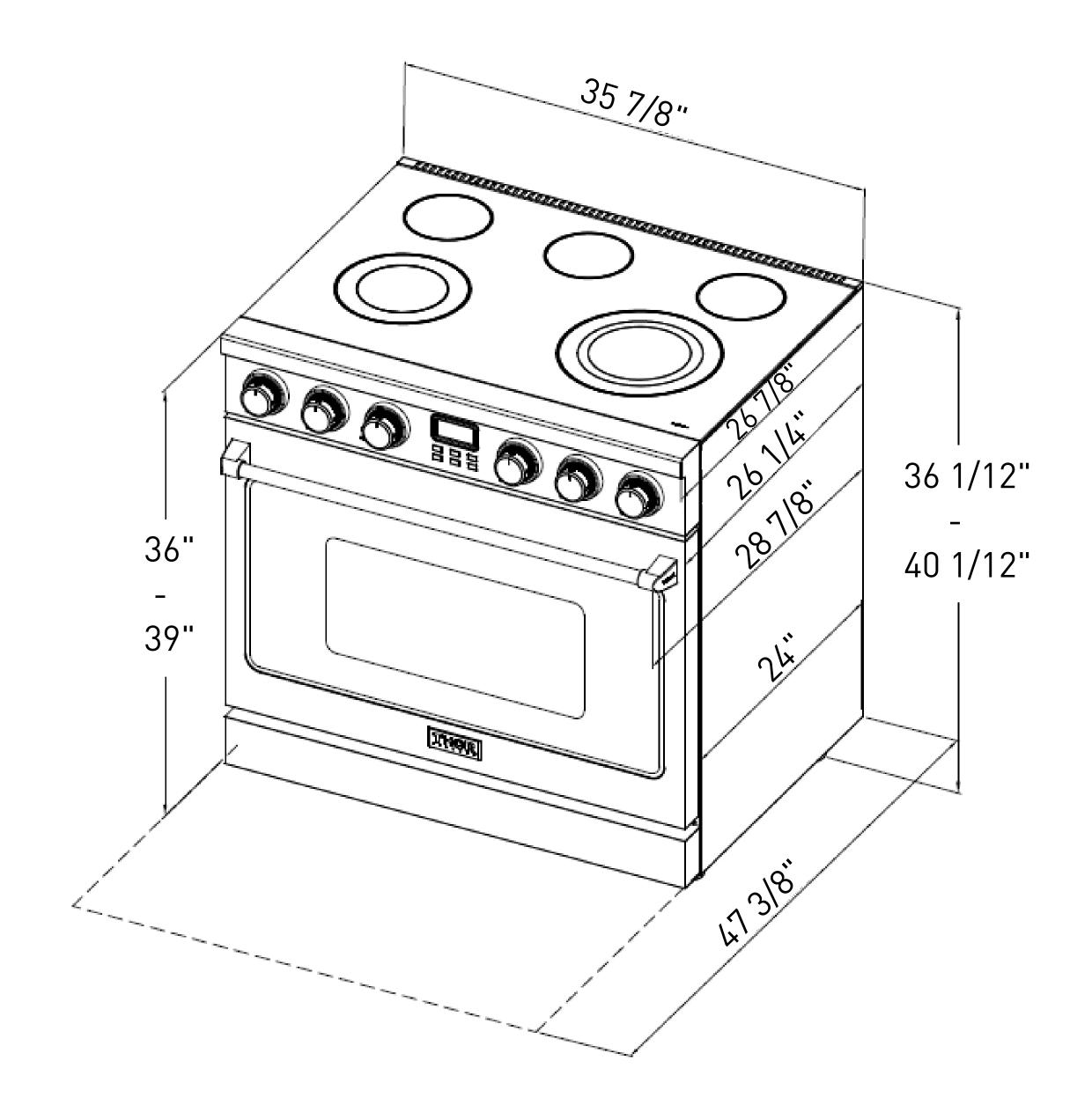


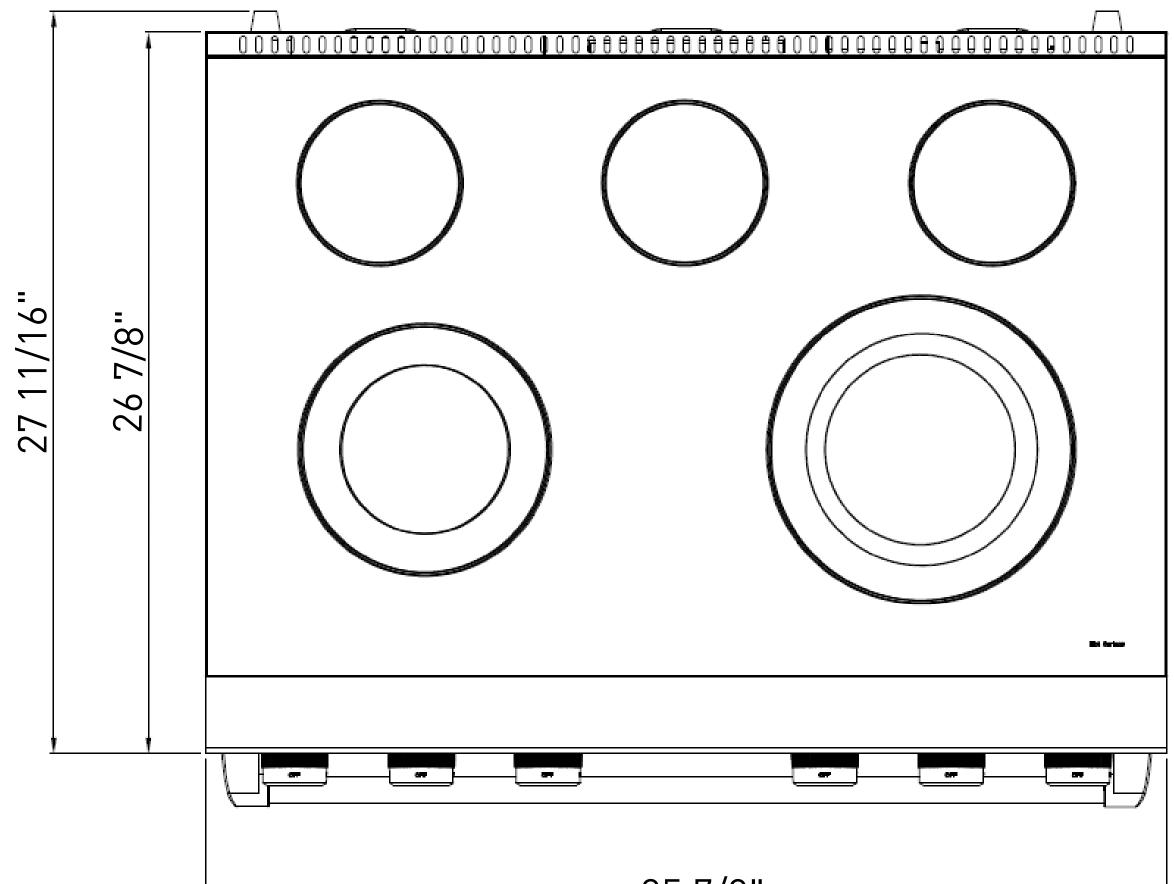
36-INCH CONTEMPORARY PROFESSIONAL ELECTRIC RANGE, RADIANT

STAINLESS STEEL, FREESTANDING, LED PANEL DISPLAY

CUT SHEETS

36-INCH ELECTRIC RANGE DIMENSIONS





35 7/8"

