



FROM THE NETHERLANDS, FRITSJURGENS CREATES PIVOT HARDWARE SOLUTIONS OF THE HIGHEST POSSIBLE QUALITY THAT EXCEED INDUSTRY STANDARDS AND OUR CLIENT'S EXPECTATIONS. THESE SOLUTIONS ENABLE ENDLESS PIVOT DOOR DESIGN POSSIBILITIES.

Hidden hardware Only small floor and ceiling plates are visible.

All the hardware is hidden in the door.

Unlimited design The door can be of any height and made with

every type of material, creating unlimited design

possibilities.

Motion technology Motion technology puts hydraulic power to use,

creating a smooth and controlled door movement.

Timeless quality Built from high-performance materials, the systems

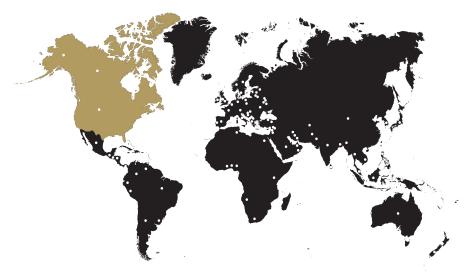
are maintenance-free and perform flawlessly.

CONTINUOUS IMPROVEMENT

FritsJurgens strives for the best quality possible. Every system that leaves the FritsJurgens headquarters is designed, fabricated, and tested with the greatest attention to detail and with only the best quality materials. This enabled us to create maintenance-free hinges: even after 136 years of daily use, the hinge will still function flawlessly.

WORLDWIDE NETWORK

Architects, designers, and door manufacturers worldwide work with FritsJurgens. Our pivot hinges are available through a trusted partner-network in 80+ countries.



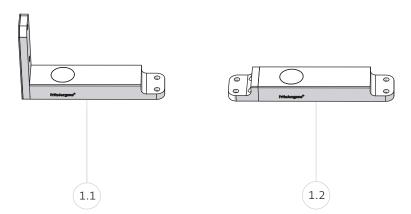
OVERVIEW

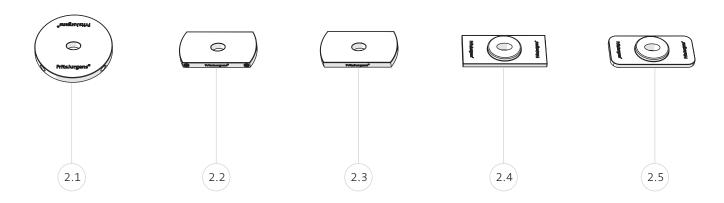
The most ideal pivot hinge for narrow profile doors. With a height of just 18 mm, this pivot hinge can be applied in a broad range of pivot door designs and applications.

COMPONENTS



- (1.2) Bottom pivot System One 70 mm
- (2.1) Floor plate Round
- (2.2) Floor plate Rectangular
- (2.3) Floor plate Rectangular NA
- (2.4) Floor plate Flush squared
- (2.5) Floor plate Flush rounded





FUNCTION

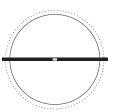
· Double-acting doors

· Rotation 360°



- · Single-acting doors
- · Rotation 90°
- · External stop required

MOVEMENT



360° free-swinging pivot

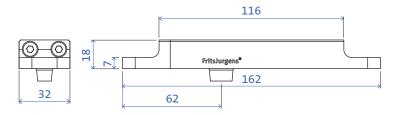
VARIANTS

WEIGHT OF THE DOOR

Class G | 0 - 500 kg (0 - 1100 lbs)

70 MM

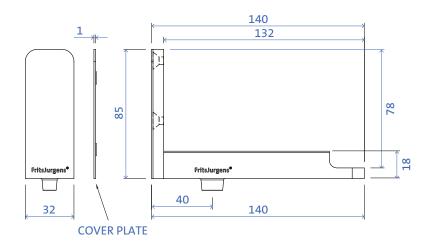
Side or middle placement, pivot position at least 70 mm from the edge of the door.





40 MM

Side placement, pivot position at 40 mm from the edge of the door.





TECHNICAL SPECIFICATION

FEATURES	
Rotation	360° and 90° with external stop
Hold position	No
Free-swinging	Yes
Self-closing	No
For double-acting doors	Yes
For single-acting doors	Yes
For door frame/jambs	Yes
Door weight	0 - 500 kg (0 - 1100 lbs)
SPECIFICATION	
Weight class	1 class, G
Pivot point possibilities	40 mm, ≥70 mm, offset, max. middle of the width
Floor plate compatibility	Floor plate rectangular NA & all floor plates of System M family
Top pivot compatibility	TP-40, TP-70, TP-R, TP-CG
GAPS OVERVIEW	
Gap below the door	7 mm (Floor plate Flush) or 11 mm (Floor plate squared, round)
Required gap above the door	4 mm - 10 mm
Material of the product	Stainless steel, anodized aluminum
Minimum gaps left/right	Depends on door thickness, see Gap Calculator

HINGE PLATES

Floor plates



Floor plate rectangular NA

Stainless Steel



Floor plate rectangular

Black



Floor plate round

Stainless Steel



Floor plate round

Black



Floor plate Flush rounded

Sunk into door frame or floor, so flush with surrounding area. Ideal for drop seals.



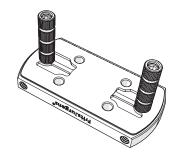
Floor plate Flush squared

Sunk into door frame or floor, so flush with surrounding area. Ideal for drop seals.



🧂 Shown are the number of mounting pins included in the package, pre-mounted plus any additional ones. Floor plate rectangular comes with extra pins for different floor types.





Cover plates for System One 40 mm



SS

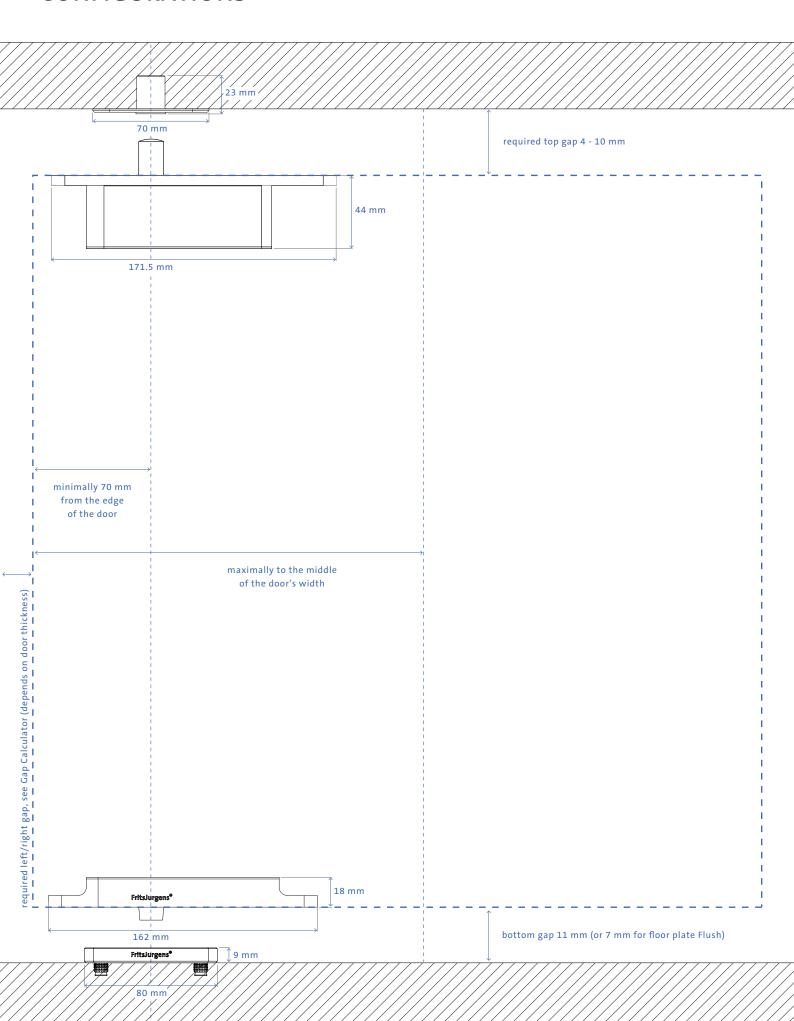
Stainless steel cover plate

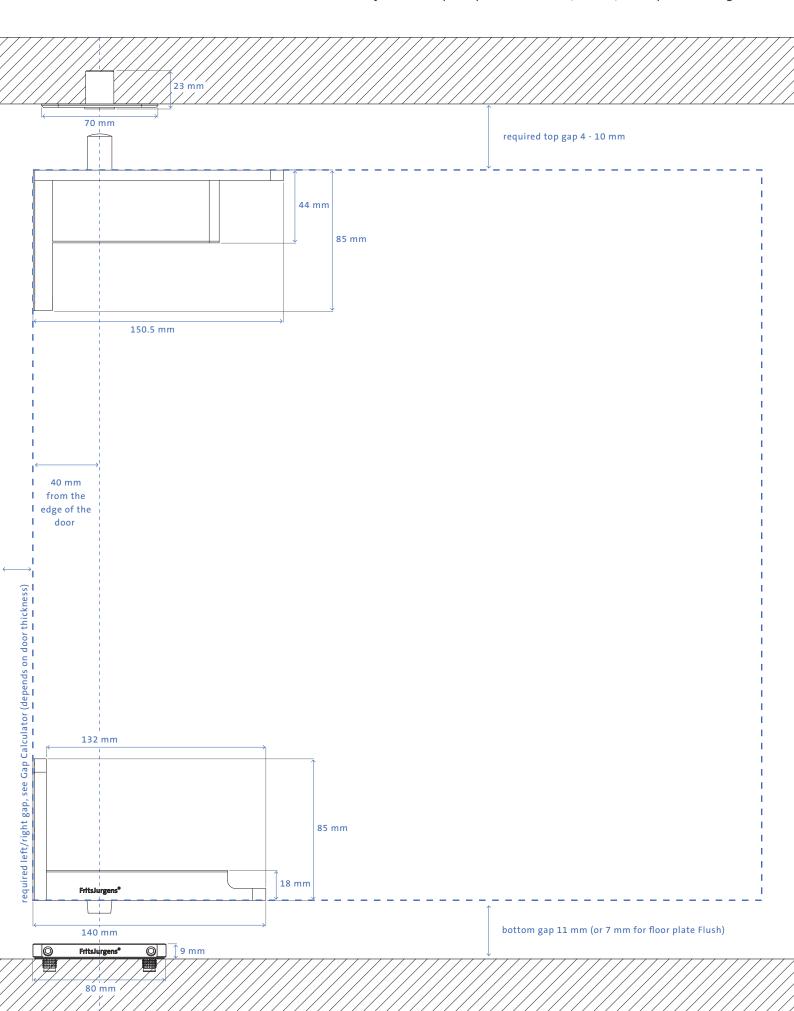


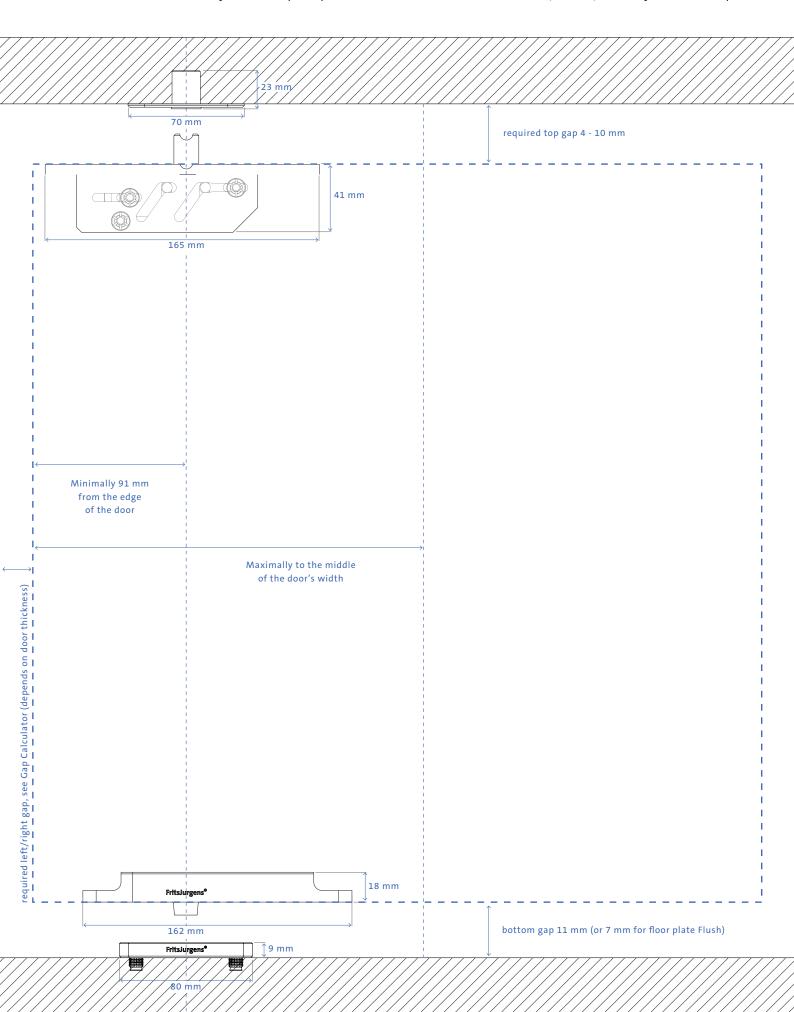
ВК

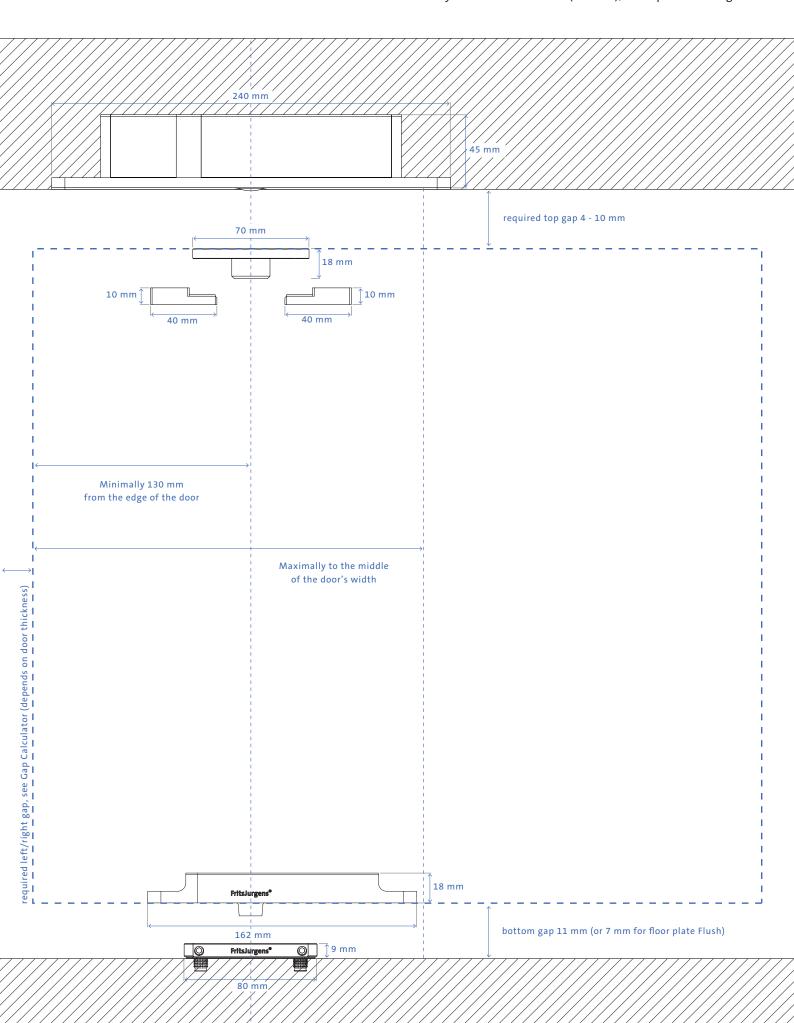
Black cover plate

CONFIGURATIONS









FritsJurgens®

FRITSJURGENS INTERNATIONAL

A. Einsteinlaan 1


9615 TE Kolham

The Netherlands

+31 598 343 410

info@fritsjurgens.com

Available in North America through



BRIDGEPORT WORLDWIDE

+1-800-362-1484

info@bridgeportworldwide.com

bridgeportworldwide.com/fritsjurgens

BO.tech.One.EN
Copyright © FritsJurgens®
31-05-2023

